



## **Investor Update 2017**

· Investor presentation, October 27, 2017

Dr. Norbert Klapper, Group CEO
Joris Gröflin, Group CFO


## Rieter Group – Key Messages



- Order intake up on previous year
- Third quarter with order growth in all business groups
- Rieter confirms outlook for the financial year 2017: Sales of around 980 million CHF, EBIT margin (before restructuring charges) between 4.5% to 5.5% expected

## **Agenda**





1. Market trends and order intake 2017

Dr. Norbert Klapper/
Joris Gröflin

2. Strategic focus

Dr. Norbert Klapper

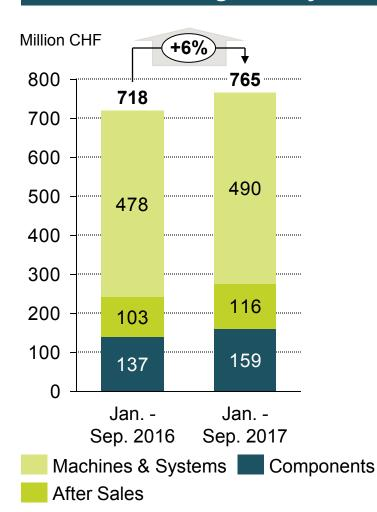
3. Outlook 2017

Dr. Norbert Klapper

## **Orders by Business Group – Nine Months**



#### Orders received grown by 6% compared to previous year



- Positive development of order intake in all business groups
- +6% vs. previous year, +7% in local currencies, +4% w/o acquisitions
- Market success in several Asian countries, increased demand in China as well as second quarter in a row with increase in Turkey
- Strong demand for classical ring spinning systems

## Rieter Group – Orders Received in Q3



## Growth in Q3 driven by all Business Groups

Million CHF

Orders received	Q3 2017 (Q3 2016)	Q3 Q3 2017 vs.2016	
Machines & Systems	164. 9 (134.2)	+30.7	<ul> <li>Strong order intake from several Asian countries</li> <li>China and India with restrained demand</li> <li>Increasing demand from Turkey</li> </ul>
After Sales	38.0 (32.0)	+6.0	<ul> <li>Higher order intake for after sales services</li> <li>Installation services with increase</li> <li>Continued momentum with demand for parts</li> </ul>
Components	66.8 (41.5)	+25.3	<ul> <li>Regionally broad-based order intake with increase in China and other Asian countries</li> <li>SSM Textile Machinery contributing 19.2 million CHF orders received in Q3</li> </ul>
Rieter Group	269.7 (207.7)	+62.0	

## **Agenda**





1. Market trends and order intake 2017

Dr. Norbert Klapper/
Joris Gröflin

2. Strategic focus

Dr. Norbert Klapper

3. Outlook 2017

Dr. Norbert Klapper

## **Strategic Focus**



# Rieter is the world's leading supplier of short staple spinning systems offering the full range of machines, parts and components

- Creating customer value through
  - system expertise
  - innovative solutions
  - after sales excellence
  - global presence
- Generating profitable growth and value for shareholders over the cycle
- Enabling employees to achieve superior results and to enjoy work

## **Update on Strategic Milestones**



### Significant milestones realized in third quarter of 2017

#### **Acquisition of SSM**



- Integration on track
- Innovation and technology synergies in precision winding

#### **Restructuring of Ingolstadt**



- Focusing on the development of machines
- Relocation of production to Rieter Usti, Czech Republic
- Expected cost reductions of over 15 million CHF from 2019
- Restructuring cost and impairment charges of 36 million CHF in 2017

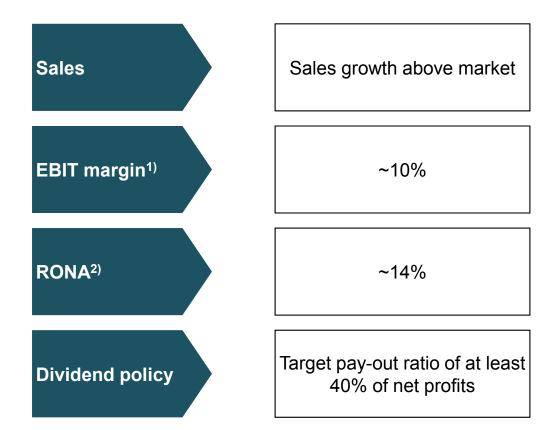
#### **Redesign of Winterthur location**



- Concentration on 30 000 m<sup>2</sup> (of 100 000 m<sup>2</sup>)
- Study competition started, results expected in March 2018
- Final decision by Rieter Board of Directors during 2018

## **Strategic Focus – Mid-Term Targets**





- 1) At sales of ~1.3 CHF bn
- 2) RONA is calculated as net result before interest costs and write-off of financial assets divided by net assets excl. financial debt

## **Agenda**





1. Market trends and order intake 2017

Dr. Norbert Klapper/

Joris Gröflin

2. Strategic focus

Dr. Norbert Klapper

3. Outlook 2017

Dr. Norbert Klapper

#### Outlook 2017



- As communicated in July, in 2017 Rieter expects slightly higher sales than in the previous year and an EBIT slightly below the prior year level (before restructuring charges), due to the product and country mix. For the whole of 2017, Rieter anticipates sales in the region of CHF 980 million and operating profitability (EBIT margin) of 4.5% to 5.5% before restructuring charges. The restructuring charges amount to CHF 36 million. As a result, Rieter expects a net profit of around 1% to 2% of sales for the 2017 financial year.
- Rieter anticipates that demand will continue at the good level of recent months.

#### **Financial Calendar**



February 22, 2018

Publication of sales 2017: January 31, 2018

Deadline for proposals regarding the agenda of the Annual General Meeting:

Results press conference 2018: March 13, 2018

Annual General Meeting 2018: April 5, 2018

Semi-annual report 2018: July 19, 2018

#### **Disclaimer**




Rieter is making great efforts to include accurate and up-to-date information in this document, however we make no representations or warranties, expressed or implied, as to the accuracy or completeness of the information provided in this document and we disclaim any liability whatsoever for the use of it.

The information provided in this document is not intended nor may be construed as an offer or solicitation for the purchase or disposal, trading or any transaction in any Rieter securities. Investors must not rely on this information for investment decisions.

All statements in this report which do not reflect historical facts are forecasts for the future which offer no guarantee whatsoever with respect to future performance; they embody risks and uncertainties which include – but are not confined to – future global economic conditions, exchange rates, legal provisions, market conditions, activities by competitors and other factors outside the company's control.

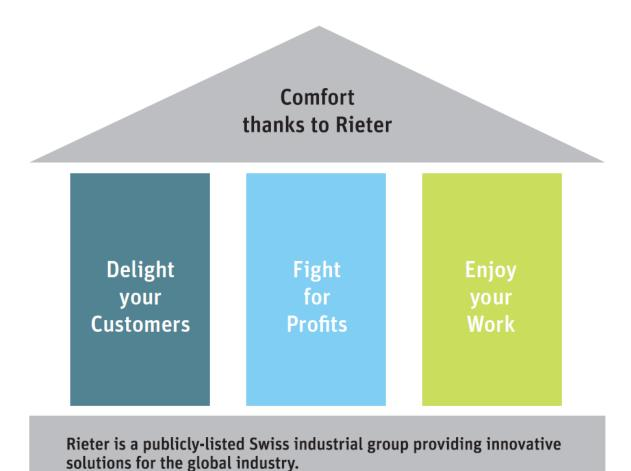
## **Appendix**





## **Values and Principles**





Investor Update 2017, October 27, 2017

## Order Intake per Business Group



CHF million	Jan. – Sept. 2017	Jan. – Sept. 2016	Difference	Difference in local currency	Difference without acquisitions
Rieter	765.0	718.4	6%	7%	4%
Machines & Systems	490.1	477.6	3%	3%	3%
After Sales	115.8	103.3	12%	12%	12%
Components	159.1	137.5	16%	15%	1%

## Rieter – Financial Key Figures



## **EBITDA** margin at 8.4% of sales

Million CHF	HY1 2017	HY2 2016	HY1 2016	FY 2016
Order Intake	495.2	394.5	510.7	905.2
Sales	415.2	508.1	436.9	945.0
EBITDA	34.8	61.4	34.4	95.8
EBITDA margin (of sales)	8.4%	12.1%	7.9%	10.1%
EBIT	16.0	40.8	15.7	56.5
EBIT margin (of sales)	3.9%	8.0%	3.6%	6.0%
Net profit	10.9	31.7	11.0	42.7
R&D expenditures	22.8	23.6	24.4	48.0
Capex	7.7	20.2	10.7	30.9
Free cash flow	-125.6 <sup>1</sup>	71.8	4.5	76.3

 Cumulated Q3 2017 order intake at 765.0 million CHF (Q3 2016: 718.4 million CHF)

<sup>1</sup> Acquisition of SSM Textile Machinery as of June 30, 3017